

MITIGATION OF HEAT STRESS EFFECTS ON WASHINGTON NAVEL ORANGE BY USING MELATONIN, GIBBERELLIN AND SALICYLIC TREATMENTS

Abd El-Naby S.K.M., A. Abdelkhalek*, M.H.M. Baiea and O.A. Amin

Horticultural Crops Technology Department, National Research Centre, Dokki, Giza, Egypt.

Abstract

One Farm strategy for adaptation to high temperatures and increasing the production of 'Washington navel' orange on sandy soil was achieved by spray some compounds to avoid the stress. Using hormonal substances and antioxidants (melatonin "Mel", gibberellic acid "GA3", salicylic acid "SA") as a foliar spray was carried out in mid-April at two concentrations (25 and 50 mg/L) to reduce the impact of heat stress on the growth, productivity and quality of 'Washington navel' orange trees grown in the National Research Centre farm for research and production in Al-Nubaria region, Al-Behira Governorate, Egypt. This study was carried out during two successive growing seasons (2017 and 2018). Such, the low concentration of each of GA₃ and Mel show a positive effect on most of vegetative growth characteristics followed by SA at the high concentration. Also, spraying with Mel or GA, at low concentration had high values of many elements such as N, P, K and Mg followed by SA at high concentration which had high values of many elements such as Fe, Mn and Cu. Fruit set percentage of Washington navel orange was improved using all spraying materials especially GA, and Mel, and this resulted in improving number of fruits, fruit weight and tree yield in the two experimental seasons. So, it can be observed that the high yield which resulted from GA, spray at low concentration was due to the high fruits number while those resulted from Mel spray at low concentration was due to the high fruit weight, this was true in the first season whatever, in the second season, high yield resulted from GA₃ spray at low concentration or Mel spray at two concentrations was due to the high fruits number and weight, as high yield resulted from SA spray at low concentration was in second order comparing with unsprayed trees. Also, all spraying materials maintained good fruit quality.

Key words: navel orange, melatonin, gibberellin, salicylic, growth, nutrients status, yield, fruit quality, crop efficiency.

Introduction

Citrus is economically an important crop in Egypt. However, citrus is exposed to a number of abiotic (high temperature, drought and salinity) or biotic (insect, pest and disease) stresses that limit its yield potential. Citrus can be grown in a variety of arid and humid climates, and can withstand temperatures ranging from -2.2 to 40.6° C, but it performs best at temperatures between 15.6 and 30° C (Parsons and Beck, 2004). Temperature sensitive crops include perennial crops such as almonds, grapes, berries, citrus and stone fruits (Lobell and Field 2011). High percent fruits of varieties such as navel orange can be lost if heat occurs early in development.

Melatonin (N-acetyl-5-methoxytryptamine) was discovered in plants during 1995. It is widely present in many higher plants, dicotyledons and monocotyledons.

*Author for correspondence : E-mail:d.ammora@gmail.com

Melatonin has been detected and quantified in roots, shoots, leaves, fruits and seeds of a considerable variety of plant species (Hattori et al., 1995). Many microorganisms including bacteria and fungi produce melatonin (Hardeland and Poeggeler, 2003). Melatonin is an indolic compound (biogenic indoleamine) structurally related with other important substances, such as tryptophan, serotonin, indole-3-acetic acid (IAA). It can act as a potential modulator of plant growth and development in a dose-dependent manner (Li et al., 2012). The dual role of melatonin in plants has been recognized as a protector against abiotic and biotic stresses (Wang et al., 2012). Melatonin was involved in many plant functions as delaying flower induction (Kolár et al., 2003) and protection against chlorophyll degradation in aging leaves of barley "Hordeum vulgare L." (Arnao and Hernandez-Ruiz 2009) and detached leaves of apple "Malus domestica Borkh. cv. Golden Delicious"

protecting the photosystems from damage (Wang et al., 2012). Melatonin functions in plants can be recognized into three categories: firstly; growth promoters as auxins (Kolár and Machackova, 2005); secondly; antioxidants for free radicals and serve as a first-line defense against oxidative stress (Van Tassel et al., 2001); thirdly; In plants, MEL is considered to be involved in many physiological processes, e.g. root and shoot development (Park, 2011), flowering, flower and fruit development or delaying leaf senescence (Kolar et al., 2003), ion homeostasis (Sarropoulou et al., 2012) and other functions (signal molecules for regulation of flower development, or maintenance of developmental stages in fruit tissues) (Paredes et al., 2009). Arnao and Herna'ndez-Ruiz (2006) hypothesized that exogenous melatonin might cause changes in the concentration of endogenous free IAA. The chemical structure of melatonin (indoleamine) is similar to auxin-IAA hormone. This indolamine also increases photosynthetic efficiency of chlorophyll in plants (Tan et al., 2012). Exogenously, applied MEL affects developmental processes during both vegetative and reproductive growth, so it seems that it may play a similar role in plants as this hormone.

Gibberellic acid (GA3), Gibberellins are natural growth hormones playing a primary role in stimulating the auxin reaction, that help in growth and development of many plants as well as their direct effect on internode elongation, flowering, fruiting, quality and yield. Such, they have numerous physiological effects on germination, stem elongation, leaf expansion, growth, flowering and cell expansion (Taiz and Zeiger, 2010). Exogenous application of GA, to plants causes increase in the activities of many key enzymes and photosynthesis (Aftab et al., 2010). GA₃ applied at fruit set is used extensively to increase the berry size of Vitis vinifera seedless table grapes, and primarily affect the growth by controlling the cell elongation and division, which reflected on yield and its components and fruit quality of various grape cultivars (Pires et al., 2000).

Salicylic acid is an endogenous growth regulator of phenolic nature and acts as potential non-enzymatic antioxidant that participates in the regulation of many physiological processes in plants, such as stomatal closure, photosynthesis, ion uptake, inhibition of ethylene biosynthesis, transpiration and stress tolerance (Khan *et al.*, 2003 and Simaei *et al.*, 2012). Salicylic acid stimulates flowering, increases flower life, retards senescence, and increases cell metabolic rate (Bhupinder and Usha, 2003). It can regulate plant growth (Amanullah *et al.*, 2010). SA application influences a wide variety of plant processes and induces antioxidant synthesis (Yordanova and Popova, 2007). Recently, SA has received a particular attention because it is a key signal molecule for expression of multiple modes of plant stress resistance which has been recognized as a regulatory signal mediating plant response to abiotic stresses such as salinity and drought (Chini *et al.*, 2004), chilling (Kang and Saltveit, 2002), heavy metal tolerance (Freeman *et al.*, 2005), heat (Larkindale *et al.*, 2005), and osmotic stress (Borsani *et al.*, 2001). The efficacy of SA application depends greatly on plant species, stage of growth, concentration, method and time of application and environmental conditions as reported by Senaratna *et al.*, (2000).

This work aimed to investigate the growth promoting activity of some compounds (Melatonin, Gibberellic acid or salicylic acids) at two concentrations on growth of Washington navel orange trees and its reflection on yield and yield components as well as fruit quality.

Materials and methods

'Washington navel' orange (*Citrus sinensis* L. Osbeck) trees, grafted on volkamer lemon rootstock (*C. volkameriana*, L), were about twelve years old, and in healthy and uniform condition, planted in a system of 3.5×5 meters, and grown on sandy soil in the National Research Centre farm for research and production in Al-Emam Malek village, Al-Nubaria region, Al-Behira Governorate, Egypt. This study was carried out during two successive growing seasons (2017 and 2018).

The use of hormonal substances and antioxidants (melatonin "MEL", gibberellic acid "GA₃", salicylic acid "SA") as foliar spray was in each season in mid-April and either at two concentrations (25, 50 mg/L) to reduce the impact of heat stress on the growth, productivity and quality.

MEL (product from ScienceLab.com, Inc. Chemical Laboratory Equipment, 14025, Smith Road, Houston, Texas77396, USA). Melatonin is soluble in both water and lipid so it may act as a universal hydrophilic and hydrophobic antioxidant (Janas and Posmyk, 2013).

GA3 (product from ScienceLab.com, Inc. Chemical Laboratory Equipment, 14025, Smith Road, Houston, Texas77396, USA).

SA (product from Bio-World 4150 Tuller Rd., Ste 228 Dublin, OH 43017, USA).

Salicylic acid was initially dissolved in a few drops of Dimethyl sulfoxide and the final volume was reached by adding distilled water, then the pH was adjusted at 6-7 with NaOH (1.0N).

This was done comparing with the trees sprayed with water (control). All spray solutions contained 0.1% triton

B as a wetting agent to avoid the surface tension and sprayed till run off. Each tree received 20 L of the applied solution, in the morning hours of the day in mist form.

Other horticultural practices were similar for all trees and also as recommended from national campaign for improving citrus productivity in Egypt. Drip irrigation system was used to irrigate all trees. A complete randomized block design was adopted in this experiment with seven treatments, where each treatment contained three replicates with one tree each.

Measurements:

Growth and yields: In early September, leaf area was measured using the formula of 0.608 constant \times (maximum leaf length × maximum leaf breadth) according to Shrestha and Balakrishnan (1985). Number of shoots/ one-meter branch, Number of leaves/shoot and shoot length were measured. Chlorophyll content was determined as CCI (Chlorophyll Content Index) using Chlorophyll content Meter 003109 (CCM-200 plus Opti -Sciences). At commercial harvest (colour break) in early December, yield as weight and number of fruits per tree were recorded. Canopy volume of trees was measured in early December which tree shape was considered as a one-half of a probate sphere (volume = $4/6 \times \pi \times$ height × radius2 "which $\pi = 22/7$ ") as described by Roose *et* al., (1989). Cropping efficiency was calculated by dividing the fruit yield weight by the canopy volume according to Whitney et al., (1995).

Fruit set: During the last week of June in each season, fruit set percentage was determined using the following formula:

$Fruit\% = \frac{Number of fruits setting on the shoot}{Total number of flowers per shoot} \times 100$

Leaf mineral composition: leaf samples were collected in early September and were mature fully expand from non fruiting non flushing spring cycle growth (5 old month) according to Jones and Embleton (1960), then washed, dried at 70°C until a constant weight, ground and digested using an acid mixture consisting of nitric, perchloric and sulfuric acids at ratio of 8 : 1 : 1 (v/v), respectively according to Chapman and Pratt (1978). Nitrogen was measured by semi-micro Kjeldahl method of Plummer (1978). Phosphorus was determined using a spectrophotometer at 882-OVV by the method outlined by Jackson (1973). Potassium, calcium and sodium were determined by a flame photometer "Jenway PFP7". Magnesium, iron, manganese, zinc and copper were determined using atomic absorption Spectrophotometer "Perkin Elmer 1100" (Cottanie et al., 1982). These measurements were performed in Agricultural Services Unit and Laboratory Analysis of Research Project (Micronutrients and Other Plant Nutrition Problems in Egypt) in the National Research Centre.

Fruit quality: ten fruits were randomly sampled per each tree to determine weight, diameter and peel thickness, then from the juice to estimate total soluble solids percentage (TSS Brix %) using Carl Zeiss hand refractometer, total acidity as anhydrous citric acid % and vitamin C. The latter was expressed as mg ascorbic acid per 100 ml juice according to A.O.A.C. (1995).

Statistical analysis: The data obtained in each season were analyzed by ANOVA according to Snedecor and Cochran (1982). Means were separated by Duncan's (1955) multiple range test using a significance level of P<0.05.

Results and Discussion

Data presented in Fig. 1 show that all spraying materials improved vegetative growth characteristics of 'Washington navel' orange trees compared to unsprayed trees. Spraying trees with "Gibberellin 1" gave the highest number of shoots/branch, followed by "Gibberellin 2" in the first season, while, "Salicylic acid 2" or "Gibberellin 2" were the highest in the second season, respectively. Spraying trees with "Gibberellin 1" and "Salicylic acid 2" gave the highest Number of leaves/shoot in the first season, while using "Salicylic acid 1" and "Melatonin 1" were the best in the second season. Regarding shoot length, all spraying treatments improved it especially "Melatonin 1 and 2" in the two seasons. which "Salicylic acid 2" and "Melatonin 2" gave the highest leaf area in the first season, while, no obvious difference between treatments in the second season, despite the superiority of "Gibberellin 2" and "Melatonin 1 and 2" treatments. Also, spraying "Salicylic acid 1" gave the highest chlorophyll content index in the second season, while, no clear differences between all treatments in the first season.

Photosynthesis plays an important role in plant productivity and takes place in green leaves and depends on its content of chlorophyll. Such, the low concentration of each GA and Mel show the positive effect on almost all vegetative growth characteristics followed by SA at high concentration. Due to the fact that, melatonin possesses both lipophilic and hydrophilic properties, it may be easy for the molecule to cross morpho-and physiological barriers with minimal difficulty, resulting in the rapid transport of the molecule into plant cells, since one melatonin molecule may scavenge up to 10 free radicals (Tan *et al.*, 2007). Its antioxidant activity may manifest itself in several ways: (i) direct free radical scavenging, (ii) elevating the antioxidant enzyme activity, (iii) protecting antioxidant enzymes from oxidative damage, (iv) increasing the efficiency of mitochondrial transport chain and (v) reducing the generation of free radicals (Tan *et al.*, 2010). Abd El-Naby *et al.*, (2019) revealed that melatonin treatment was the most pronounced treatment on vegetative growth of apricot. Conversely, foliar application of GA_3 at 100 mg/l led to an increase in plant height, leaf area, stem diameter and

dry matter production, but no effects on the number of leaves, number of stem branches (Leite, *et al.*, 2003). Rajput and Singh (1982) reported that shoot length and leaf area were increased when 16-years-old trees of the ber cv. Banarasi Karaka were treated with GA₃ at 20 ppm. In addition, (Vazirimehr and Rigi, 2014) explained that the promotive effect of salicylic acid could be attributed to its bio regulator effects on physiological and biochemical processes in plants such as ion uptake. In grapevine leaves, SA participates in the regulation of

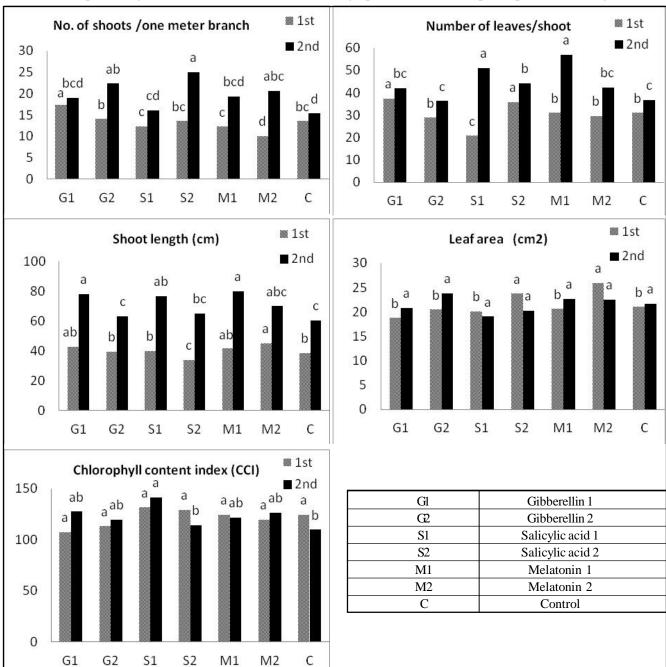
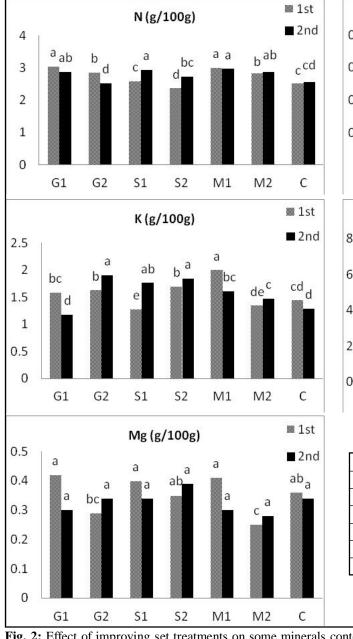


Fig. 1: Mitigation of heat stress effects using improving set treatments on vegetative growth characteristics and chlorophyll content of Washington navel orange trees during 2017 and 2018 seasons.

stomatal closure, nutrient uptake, chlorophyll and protein synthesis, inhibition of ethylene biosynthesis, transpiration, and photosynthesis (Wang *et al.*, 2010). Spraying of salicylic acid may affect some major physiological processes such as photosynthesis (Khan *et al.*, 2003). Moreover, by boosting photosynthetic rate in response to enhanced antioxidant enzyme activities, it therefore appears that SA can generally be used as a growth regulator to enhance plant growth, nutritional status and yield (Ghasemzadeh and Jaafar, 2013).

Adequate ranges for citrus leaf were: 2.4-3.5 (N), 0.15-0.3 (P), 1.2-2.0 (K), 3-7 (Ca), 0.25-0.7 (Mg).



(Werner, 1992).

Fig. 2, we have observed that all major elements in the leaves of all trees under the experiment were within the appropriate limits for the formation of healthy developing citrus leaf according to Werner (1992). All spraying treatments improved leaf macro elements content compared to control as shown in Fig. 2. Concerning leaf nitrogen content, spraying trees with "Gibberellin 1" and "Melatonin 1" enhanced leaves N content compared to control. Spraying with "Melatonin 1 and 2" achieved the highest leaves phosphorus content in the two seasons followed by "Gibberellin 2". All spraying materials

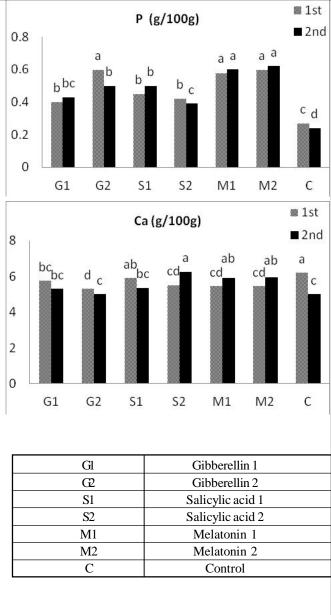


Fig. 2: Effect of improving set treatments on some minerals content of Washington navel orange leaf during 2017 and 2018 seasons.

improved leaf potassium content. The highest values of leaves calcium content were obtained from "Control (without spray)" and "Salicylic acid 2" in 2017 and 2018

seasons respectively, followed by "Melatonin 1 and 2" in the second season. All GA₃, Mel and SA treatments at low concentrations improved leaf magnesium content although the insignificance between treatments in the second season.

Adequate ranges for citrus leaf were: 35-135 (Fe), 19-50 (Zn), 19-100 (Mn), 5-15 (Cu) (Wutscher and Smith, 1994).

Results presented in Fig. 3 show that all micro elements in the leaves of all trees under the experiment were within the standard appropriate limits of the healthy citrus leaf according to Wutscher and Smith (1994). It's discerned from Fig. 3 that all spraying materials increased leaves micro elements content, where, using "Salicylic acid 2" augmented leaves iron content in the first season, while, using "Gibberellin 2" or "Melatonin 2" were the highest in the second season. Regarding leaves manganese content, spraying with "Salicylic acid 2" was the superior in the first and second seasons. Spraying "Gibberellin 1" or "Salicylic acid 2" achieved the highest

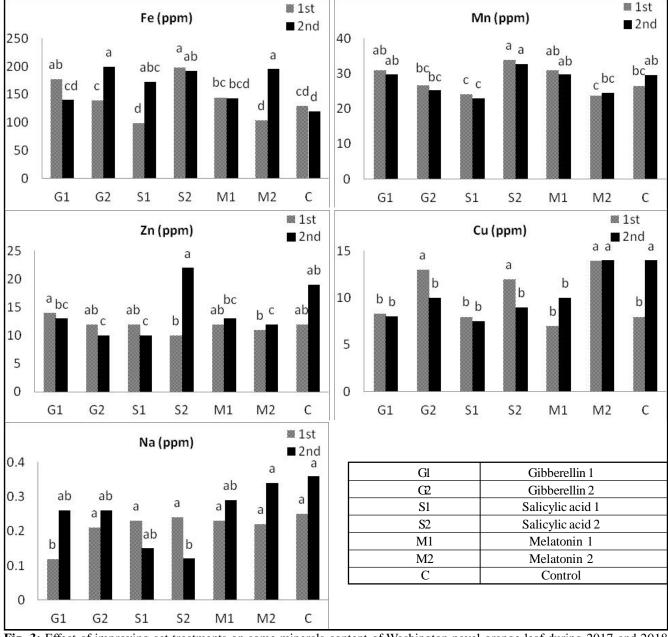


Fig. 3: Effect of improving set treatments on some minerals content of Washington navel orange leaf during 2017 and 2018 seasons.

values of leaf zinc content in the first and second seasons, respectively. Although the lack of differences between spraying materials in the first season, "Melatonin 2" treatment gave the highest copper values in the two seasons. Despite the low difference between treatments regarding leaf sodium content, "Melatonin 2" and "Control" treatments were the highest in this concern especially in the second season

So, spraying with Mel or GA_3 at low concentration had the high values of many elements such as, N, P, K and Mg followed by SA at high concentration which had high values of many elements such as Fe, Mn and Cu. In addition, the promotive effect of salicylic acid could be attributed to its bio regulator effects on physiological and biochemical processes in plants such as ion uptake, sink/ source regulation, enzymatic activities, protein synthesis and photosynthetic activity as well as increasing the antioxidant capacity of plants (Tahira *et al.*, 2013).

Moreover, the reduction of some nutrients in response to some spraying treatments may be due to the increase in growth which depletes more amounts of those nutrients, besides, there are an increase in some other elements due to the availability of elements which slow release matches uptake by plant roots and prevents it from leaching. Also, this difference in the uptake of nutrients may be attributed to variation in the breakdown of some elements with time which may alter metal availability for crops. (Alloway and Jackson, 1991). Under climate change, the risk of nutrient leaching increases and soil organic content decreases by the time (Olesen and Bindi, 2002). These results are in agreement with those reported by Espinoza *et al.*, (1998).

and Melatonin, and this resulted to improving number of fruits, fruit weight and tree yield in the two experimental seasons. The highest tree canopy was obtained when using "Gibberellin 1" treatment in the two seasons, followed by "Melatonin 2". In addition, "Melatonin 1" treatment improved Washington navel orange crop efficiency in the first and second seasons, followed by "Melatonin 2" and "Gibberellin 2" in the second season.

So, it can be observed that the high yield resulted from GA_3 spray at low concentration was due to the high fruits number while those resulted from Mel spray at low concentration was due to the high fruit weight, this was true in the first season, whatever, in the second season, high yield resulted from GA_3 spray at low concentration or Mel spray at two concentrations was due to the high fruits number and weight, as high yield resulted from SA spray at low concentration was in second order comparing with yield unsprayed trees. Such, increase in tree canopy is important because the largest trees usually use the most water and result in highest fruit yield (Syvertsen and Smith, 1996). These results are in agreement with those reported by (Abd El-Naby and El-Sonbaty, 2016 and Abd El-Naby *et al.*, 2020). Heat stress during the critical cell division stage will reduce final citrus size. Too much heat and light, however, can result in lack yields and poor crop growth. This is due to negative impacts of stress upon photosynthesis and crop water status. Thus, the economic yield can be increased by increasing the rate of photosynthesis.

Gibberellic acid is used widely in various horticultural crops to improve fruit set and also to control cracking of pomegranate fruit (Sepahi, 1986). At lower concentrations, gibberellins increased the yield of French bean pods (Ambuko, 2001). Many investigators studied the role of GA₂ on many plants and coming to the opinion that, GA₂ caused an enhancement in plant growth and productivity of some vegetables (Pavlista et al., 2012; Rathod et al., 2015). Rajput and Singh (1982) reported that fruit weight and yield were increased when 16years-old trees of the ber cv. Banarasi Karaka were treated with GA, at 20 ppm. Abd El-Naby et al., (2019) revealed that GA₂ gave the highest yield of apricot. On the other hand, foliar application of salicylic acid has been shown to increase biomass and yield in a variety of plant species (Larqué-Saavedra and Martín-Mex, 2007; Javaheri et al., 2012). These auxins are known by their ability to increase the cell size (Westwood 1993 and Davis 2004) and enhance fruit growth of Clementine (Agusti et al., 1995), date palm (Shabana et al., 1998 and Al-Juburi *et al.*, 2001 a & b).

It's clear from the abovementioned data in Fig. 5 that spraying Washington navel orange trees with "Gibberellin 1", "Melatonin 1 and 2" significantly improved fruit diameter in the first and second seasons. The lowest values of peel thickness were obtained by control treatment in the two seasons and "Salicylic acid 2" in the second season. Also, "Gibberellin 1" in the first season and "Salicylic acid 2" in the second season were the superiors concerning fruit total soluble solids, followed by "control" in the two seasons. In addition, "Melatonin 2" spraying treatment enhanced fruit juice titratable acidity in the first season, while, no differences were shown between all treatments in the second season. The highest ascorbic acid content in fruit juice was obtained using "Salicylic acid 2" in the two seasons and "Melatonin 2" in the first season.

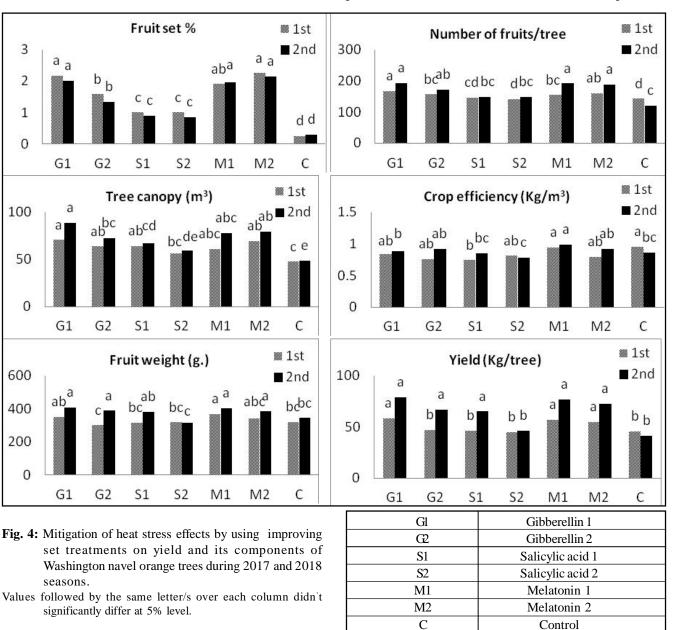
The effect of GA_3 on increasing T.S.S attributed to enhancing level of leaf chlorophyll in the treated grapevines ultimately resulted in increased rate of photosynthesis and accumulation of carbohydrate reserves in the vines (Khan *et al.*, 2012). Çolak (2018) treated jumbo blackberry with melatonin and gibberellic acid hormones and found that the number and weight (g) of fruits were most increased with the treatment of MEL + GA_3 10 ppm (240.50 : 385.19) and MEL 10 ppm (182.38 : 280.59) and in terms of fruit size, the maximum efficiency was achieved with GA_3 5 ppm (21.21 mm fruit length, 16.56 mm fruit width) and MEL 10 ppm (20.22 mm fruit length and 15.58 mm fruit width).

Conclusion

High temperature stress can be detrimental to plants, resulting in fruit yield reduction and fruit disorders

increment. Antioxidants may play a definite role in solving the problem of poor yielding through enhancing growth, nutritional statues, yield and fruit quality in different evergreen fruit crops such as date palms, citrus, mangoes, bananas and olives.

Biostimulators are different kinds of non-toxic substances of natural origin that at low concentrations improve and stimulate plant life processes otherwise than fertilizers or phytohormones. Their effect in plants result from their influence on plant metabolism. They can stimulate the synthesis of phytohormones, facilitate the uptake of nutrients from the substrate, stimulate root growth, and contribute to a higher yield and improve its quality. They are agents which increase resistance of plants to unfavorable conditions as extreme temperature,



drought, heavy metals etc. (Basak, 2008).

Such, the low concentration of each GA₃ and Mel show positive effects on almost all vegetative growth characteristics followed by SA at high concentration. So, the spray with Mel or GA₃ at low concentration had the high values of many elements such as N, P, K and Mg followed by SA at high concentration which it had high values of many elements such as Fe, Mn and Cu. So, it can be observed that the high yield resulted from GA₃ spray at low concentration was due to the high fruits number while those resulted from Mel spray at low concentration was due to the high fruit weight, this was true in the first season whatever, in the second season, high yield resulted from GA_3 spray at low concentration or Mel spray at two concentrations was due to the high fruits number and weight, as high yield resulted from SA spray at low concentration was in second order comparing with yield unsprayed trees.

Melatonin antioxidant activity may manifest itself in several ways: (i) direct free radical scavenging, (ii) elevating the antioxidant enzyme activity, (iii) protecting antioxidant enzymes from oxidative damage, (iv) increasing the efficiency of mitochondrial transport chain and (v) reducing the generation of free radicals (Tan *et*

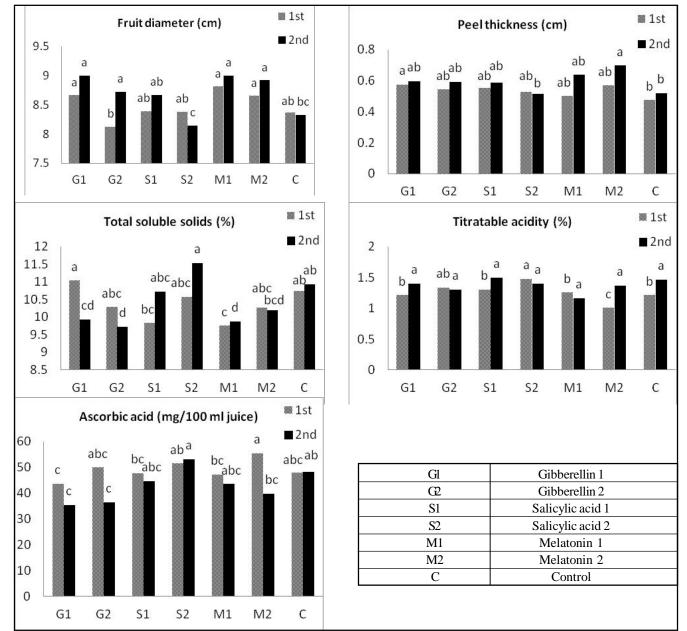


Fig. 5: Mitigation of heat stress effects by using improving set treatments on fruit quality characteristics of Washington navel orange during 2017 and 2018 seasons.

al., 2010). Moreover, by boosting photosynthetic rate in response to enhanced antioxidant enzyme activities, it therefore appears that SA can generally be used as a growth regulator to enhance plant growth, nutritional status and yield (Ghasemzadeh and Jaafar, 2013). It is known that the range between beneficial and toxic effects of auxin can be quite narrow. The application of these hormones at low concentration regulates growth, and development, either by promotion or inhibition and allows physiological processes to occur at a normal rate (Naeem *et al.*, 2004).

Acknowledgment

We wish to express our deep appreciation and gratitude to the National Research Centre in Egypt for the financial support to this study through the project "Mitigation of heat stress on some horticultural crops by using melatonin and agricultural treatments".

References

- Abd El-Naby, S.K.M., A. Abdelkhalek and Y.I.M. El-Naggar (2019). Effect of melatonin, GA₃ and NAA on vegetative growth, yield and quality of 'Canino' apricot fruits. *Acta Sci. Pol. Hortorum Cultus*, **18(3)**: 167–174.
- Abd El-Naby, S.K.M., A.A.M. Esmail, M.H.M. Baiea, O.A.E. Amin and A. Abdelkhalek (2020). Mitigation of heat stress effects by using shade net on Washington navel orange trees grown in Al- Nubaria region, Egypt. Acta Sci. Pol. Hortorum Cultus, 19:.
- Abd El-Naby, S.K.M. and M.R. El-Sonbaty (2016). Navel orange production in relation with replacement of chemical fertilizers by organic manures on sandy soil in Egypt. *International Journal of Pharm Tech Res.*, 9(4): 8-17.
- Aftab, T., M.M.A. Khan, M. Idrees, M. Naeem, M. Singh and M. Ram (2010). Stimulation of crop productivity, photosynthesis and artemisinin production in *Artemisia annua* L. by triacontanol and gibberellic acid application. *J. Pl. Int.*, **5:** 273–281.
- Agusti, M., M. El-Otmani, M. Juan and V. Almela (1995). Effect of 3, 5, 6 trichloro - 2 - pyridyloy acetic acid on Clementine early fruitlet development and fruit size at maturity. *J. Hort. Sci.*, **70**: 955-962.
- Al-Juburi, H.J., H.H. Al-Masry and S.A. Al-Muhanna (2001a). Effect of some growth regulators on some fruit characteristics and productivity of Barhee date palm trees cultivar (*Phoenix dactylifera* L.). *Fruit.*, **56:** 325-332.
- Al-Juburi, H.J., H.H. Al-Masry, M. Al-Banna and S.A. Al-Muhanna (2001b). Effect of some growth regulators on some fruit characteristics and productivity of date palm trees (*Phoenix dactylifera* L.). 2. Khaniezy cultivar. Proceedings of the Second International Conference on Date Palms, March 25-27, Al. Ain, United Arab Emirates.

pp.21.

- Alloway, B.J. and A.P. Jackson (1991). The behavior of heavy metals in sewage sludge amended soils. *The Sci. of Total Environ.*, **100:** 151-176.
- Amanullah M.M., S. Sekar and S. Vincent (2010). Plant growth substances in crop production. *Asian J. Plant Sci.*, 9: 215–222.
- Ambuko, L.J. (2001). Effect of benzyl adenine and gibberellins on yield components, yield and the postharvest shelf life of French beans (*Phaseolus vulgaris* L.). Thesis Submitted in the Partial Fulfillment of M.Sc. in Hort. Crop Sci. Dept., Fac. Agr. Nairobi Univ., Kenya.
- Arnao, M.B. and J. Herna ndez-Ruiz (2006). The physiological function of melatonin in plants. *Plant Signaling and Behavior*, 1(3): 89–95.
- Arnao, M.B. and J. Hernandez-Ruiz (2009). Protective effect of melatonin against chlorophyll degradation during the senescence of barley leaves. J. Pineal. Res., 46: 58–63.
- Association of Official Agriculture Chemists (A.O.A.C.) (1995). Official Methods of Analysis pub. By A.O.A.C. Chap. (45) 18-20, (37)10, Virginia 22201-3301. U.S.A.
- Basak A. (2008). Biostimulators-definitions, classification and legislation. In: Gawron´ska H (ed) Biostimulators in Modern agriculture, Editorial House Wies´Jutra Warszawa, pp 7–17.
- Bhupinder S. and K. Usha (2003). Salicylic acid induced physiological and biochemical changes in wheat seedlings under water stress. *Pl. Grow. Regul.*, **39:** 137-141.
- Borsani, O., V. Valpuesta and A. Botella (2001). Evidence for a role of salicylic acid in the oxidative damage generated by NaCl and osmotic stress in Arabidopsis seedlings. *Plant Physiology*, **126**: 1024–1030.
- Chapman, H.D. and P.E. Pratt (1978). Methods of Analysis for Soils, Plants and Water. Univ. of California, Div. Agric. Sci., priced pub., 4034.
- Chini, A., J.J. Grant, M. Seki, K. Shinozaki and G.J. Loake (2004). Drought tolerance established by enhanced expression of the CCI-NBS-LRR gene, ADR1, requires salicylic acid, EDS1 and ABI1. *The Plant Journal*, **38**: 810–822.
- Çolak A.M. (2018). Effect of melatonin and gibberellic acid foliar application on the yield and quality of Jumbo blackberry species. Saudi J. Biol. Sci., 25(6): 1242–1246.
- Cottanie, A., M. Verloo, L. Kiekens, G. Velghe and R. Camerlynch (1982). Chemical Analysis of Plant and Soils. Chapter, 2, 14-32. and Chapter, 3, 33-53. Lab. Anal. Agroch. State Univ. Ghent-Belgium.
- Davis P.J. (2004). The plant hormones: their nature, Occurrence and functions. In. Davis, P.J. (Ed.), Plant Hormones. Kluwer Academic Publishers, Dordrecht, the Netherlands, pp: 1-15.
- Duncan, D.B. (1955). Multiple ranges and multiple F. *Testes Biometrics*, **11:** 1-42.

- Espinoza, L.A, B.L. McNeal and J.H. Nguyen (1998). Nutrient and metal trends as a result of biosolids application to a south Florida citrus grove. *Proc. Soil and Sci. Soc. of Florida*, 57: 39-54.
- Freeman, J.L., D. Garcia, D. Kim, A.M. Hopf and D.E. Salt (2005). Constitutively elevated salicylic acid signals glutathionemediated nickel tolerance in Thlaspi nickel hyper accumulators. *Plant Physiology*, **137**: 1082–1091.
- Ghasemzadeh, A. and H.Z.E. Jaafar (2013). Interactive effect of salicylic acid on some physiological features and antioxidant enzymes activity in ginger (*Zingiber officinale* Roscoe). *Molecules*, **18**: 5965-5979.
- Hardeland R. and B. Poeggeler (2003). Non vertebrate melatonin. J. Pineal Res., 34(4): 233-241. Doi: http:// dx.doi.org/10.1034/j.1600-079X.2003.00040.
- Hattori, A., H. Migitaka, M. Iigo, M. Itoh, K. Yamamoto, R. Ohtani-Kaneko, M. Hara, T. Suzuki and R.J. Reiter (1995). Identification of melatonin in plants and its effects on plasma melatonin levels and binding to melatonin receptors in vertebrates. *Biochem. Mol Biol Int.*, 35: 627– 634.
- Jackson, M.H. (1973). Soil Chemical Analysis. Prentice Hall. Inc. N.J. Private Limited and New Delhi, Chapt. 8: 183-204.
- Javaheri, M., K. Mashayekhi, A. Dadkhah and F.Z. Tavallaee (2012). Effects of salicylic acid on yield and quality characters of tomato fruit (*Lycopersicum esculentum* Mill.). *Int. J. Agric. Crop Sci.*, 4(16): 1184-1187.
- Jones, W.W. and T.W. Embleton (1960). Leaf analysis nitrogen content program for orange. *Calif. Citrogen*, **16**(10): 321.
- Kang, H.M. and M.E. Saltveit (2002). Chilling tolerance of maize, cucumber and rice seedling leaves and roots are differentially affected by salicylic acid. *Physiologia Plantarum*, **115**: 571–576.
- Khan, A.S., B. Ahmed, M.J. Jaskani, R. Ahmed and A.U. Malik (2012). Foliar application of mixture of amino acids and seaweed (*Ascophylum nodosum*) extract improve growth and physico-chemical properties of grapes. *Int. J. Agric. Biol.*, 14: 383-388.
- Khan, W., B. Prithiviraj and D.L. Smith (2003). Photosynthetic response of corn and soybean to foliar application of salicylates. *Journal of Plant Physiology*, **160**: 485-492. http://dx.doi.org/10.1078/0176-1617-00865.
- Kolár, J. and I. Machácková (2005). Melatonin in higher plants: occurrence and possible functions. *J. Pineal Res.*, **39(4)**: 333-341. Doi: http://dx.doi.org/10.1111/j.1600-079X.2005.00276x.
- Kolár, J., C.H. Johnson and I. Machácková (2003). Exogenously applied melatonin (N-acetyl-5-methoxytryptamine) affects flowering of the short-day plant *Chenopodium rubrum*. *Physiol Plant.*, **118(4):** 605-612. Doi: http://dx.doi.org/ 10.1034/j.1399-3054.2003.00114.x.

Larkindale, J., J.D. Hall, M.R. Knight and E. Vierling (2005).

Heat stress phenotypes of Arabidopsis mutants implicate multiple signaling pathways in the acquisition of thermotolerance. *Plant Physiology*, **138**: 882–897.

- Larqué-Saavedra, A. and F. Martín-Mex (2007). Effects of salicylic acid on the bio productivity of the plants. In: S. Hayat and A. Ahmad (Eds.), Salicylic acid, a plant hormone. Springer Publishers, Dordrecht, The Netherlands. pp. 15-23.
- Leite, V.M., C.A. Rosolem and J.D. Rodrigues (2003). Gibberellin and cytokinin effects on soybean growth. *Sci. Agric.*, **60(3):** 537-541.
- Li, C., P. Wang, Z. Wei, D. Liang, C. Liu, L. Yin, D. Jia, M. Fu and F. Ma (2012). The mitigation effects of exogenous melatonin on salinity-induced stress in *Malus hupehensis*. *J. Pineal Res.*, **53(3)**: 298-306. Doi:http://dx.doi.org/ 10.1111/j.1600-079X.2012.00999.x.
- Lobell, D.B. and C.B. Field (2011). "California Perennial Crops in a Changing Climate." *Climatic Change*, **109(1)**: (December 1): 317–333. doi:10.1007/s10584-011-0303-6.
- Naeem, M., I. Bhatti, R.H. Ahmad and Y.M. Ashraf (2004). Effect of some growth hormones (GA₃, IAA and kinetin) on the morphology and early or delayed initiation of bud of lentil (*Lens culinaris* Medik). *Pakistan J. Bot.*, **36:** 801-809.
- Olesen, J.E. and M. Bindi (2002). Consequences of climate change for European agricultural productivity, land use and policy. *Eur. J. Agron*, **16**: 239-262.
- Paredes, S.D., A. Korkmaz, L.C. Manchester, D.X. Tan and R.J. Reiter (2009). Phytomelatonin: review. J. Exp. Bot., 60(1): 57-69. Doi: http://dx.doi.org/10.1093/jxb/ern284.
- Park, W.J. (2011). Melatonin as an endogenous plant regulatory signal: debates and perspectives. *Journal of Plant Biology*, 54(3): 143–149.
- Parsons, L. and H. Beck (2004). Weather data for citrus irrigation manage-ment. Fla. Coop. Ext.
- Pavlista A.D., D.K. Santra, J.A. Schild and G.W. Hergert (2012). Gibberellic acid sensitivity among common bean cultivars (*Phaseolus vulgaris* L.). *Hort. Sci.*, **47:** 637-642.
- Pires, E.J.P., M.M. Terra, V. Pommer and I.R.S. Passos (2000). Improvement of cluster and berry quality of Centennial Seedless grapes through gibberellic acid. *Acta Hortic.*, 526: 293–299.
- Plummer D.T. (1978). An introduction to practical biochem. Mc Graw Hill Book Company (U.K.) Limited. 2nd ed. p.144.
- Rajput, C.B.S. and C.N. Singh (1982). Effect of growth regulators on vegetative growth and fruiting of ber (*Zizyphus mauritiana* Lamk.). *Bangladesh Hort.*, **10(1):** 19–22.
- Rajput, C.B.S. and C.N. Singh (1982). Effect of growth regulators on vegetative growth and fruiting of ber (*Zizyphus mauritiana* Lamk.). *Bangladesh Hort.*, **10(1):** 19–22.
- Rathod, R.R., R.V. Gore and P.A. Bothikar (2015). Effect of growth regulators on growth and yield of French bean (*Phaseolus vulgaris* L.) *Var.* Arka Komal. *J. Agric. Vet.*

Sci., 8(5): 36-39.

- Roose, M.L., D.A. Cole, D. Atki and R.S. Kupper (1989). Yield and tree size of four citrus cultivars on 21 rootstocks in California. J. Amer. Soc. Hort. Sci., 114(4): 678-684.
- Sarropoulou, V., K. Dimassi-Theriou, I. Therios and M. Koukourikou-Petridou (2012). Melatonin enhances root regeneration, photosynthetic pigments, biomass, total carbohydrates and proline content in the cherry rootstock PHL-C (*Prunus avium × Prunus cerasus*). *Plant Physiol Biochem. Dec.*, **61:** 162-8. doi: 10.1016/j.plaphy.2012.10.001.
- Senaratna, T., D.H. Touchell, E. Bunn and K.W. Dixon (2000). Acetyl salicylic acid (Aspirin) and salicylic acid induce multiple stress tolerance in bean and tomato plants. *Plant Growth Regul.*, **30**: 157-161.
- Sepahi, A. (1986). GA₃ concentration for controlling fruit cracking in pomegranates. *Iran Agric. Res.*, **5:** 93-99.
- Shabana, H.R., R.K. Shereqi, M. Ibrahium and W. Al-Safadi (1998). Effect of naphthalene acetic acid application on the time of ripening and quality of cv. Khaniezy. The first international conference on Date palms., March 8-10 Al-Ain, United Arabic Emirates, 72-77.
- Shrestha T.N. and K. Balakrishnan (1985). Estimation of leaf area in acid lime by non-destructive analysis. *South Indian Hort.*, **33(6)**: 393-394.
- Simaei, M., R.A. Khavari-Nejad and F. Bernard (2012). Exogenous application of salicylic acid and nitric oxide on the ionic contents and enzymatic activities in NaCl stressed soybean plants. *Amer. J. Plant Sci.*, **3:** 1495-1503.
- Snedecor, G.W. and W.G. Cochran (1982). Statistical Methods 6th Ed. The Iowa State Univ. Press, Amess. Iowa, U.S.A. 365-372.
- Syvertsen, J.P. and M.L. Smith (1996). Nitrogen uptake efficiency and leaching losses from lysimeter-grown citrus trees fertilized at three nitrogen rates. *J. Amer. Soc. Hort. Sci.*, **121(1):** 57-62.
- Tahira, A., S. Ahmed, M. Ashrsaf, M.A. Shadhid, M. Yasin, R.M. Balal, M.A. Pervez and S. Abbas (2013). Effect of humic application at different growth stages of Kinnow mandarin (*Citrus reticulata* Blanco) on the basis of physiobiochemical and reproductive responses. Academia Journal of Biotechnology, 1(1): 14- 20.
- Taiz, L. and E. Zeiger (2010). Plant physiology (5th Ed.). Sunderland, MA: Sinauer Associates.
- Tan, D.X., R. Hardeland, L.C. Manchester, A. Korkmaz, S. Ma, S. Rosales-Corral and R. Reiter (2012). Functional roles of

melatonin in plants, and perspectives in nutritional and agricultural science. *J. Exp. Bot.*, **63**: 577–597.

- Tan, D.X., R. Hardeland, L.C. Manchester, S.D. Paredes, A. Korkmaz, R.M. Sainz *et al.*, (2010). The changing biological roles of melatonin during evolution: from an antioxidant to signals of darkness, sexual selection and fitness. *Biol. Rev.*, 85: 607-623.
- Tan, D.X., L.C. Manchester, M.P. Terron, L.J. Flores and R.J. Reiter (2007). One molecule, many derivatives: a neverending interaction of melatonin with reactive oxygen and nitrogen species. *J. Pineal Res.*, **42(1)**: 28-42. Doi: http:// dx.doi.org/10.1111/j.1600-079X.2006.00407.x.
- Van Tassel, D.L., N. Roberts, A. Lewy and S.D. O'Neill (2001). Melatonin in plant organs. *J. Pineal Res.*, **31(1):** 8-15. Doi: http://dx.doi.org/10.1034/j.1600-79X.2001.310102.x.
- Vazirimehr, M.R. and K. Rigi (2014). Effect of salicylic acid in agriculture. *International Journal of Plant, Animal and Environmental Science*, **4**(2): 291-296.
- Wang, L., I. Fan, W. Loescher, W. Duan, G.J. Liu and J.Z. Cheng (2010). Salicylic acid alleviates decreases in photosynthesis under heat stress and accelerates recovery in grapevine leaves. *BMC Pl. Biol.*, **10**: 34.
- Wang, P., L. Yin, D. Liang, Ch. Li, F. Ma and Z. Yue (2012). Delayed senescence of apple leaves by exogenous melatonin treatment: toward regulating the ascorbateglutathione cycle. J. Pineal Res., 53: 11–20.
- Werner, B. (1992). Nutritional Disorders of Plants. Gustav Fischer Verilog Jena. Stuttgart. New York, 304-353.
- Westwood, M.N. (1993). Temperate zone pomology; Physiology and culture. Third ed. Timber press, Portland, or, USA, 523pp.
- Whitney, J.D., T.A. Wheaton, W.S. Castel and D.P.H. Tucker (1995). Tree height, fruit size and fruit yield affect manual orange harvesting rates. *Proc. Flo. State Hort. Soc.*, **108**: 112-118.
- Wutscher, H.K. and P.F. Smith (1994). Citrus. Chapter (17)165-170 by W.F. Bennett. Nutrient Deficiencies and Toxicities in Crop Plants. Gustav Fischer Verlag Jena. Stuttgart. USA.
- Yordanova, R. and L. Popova (2007). Effect of exogenous treatment with salicylic acid on photosynthesis activity and antioxidant capacity of chilled wheat. *Gen. Appl. Plant Physiol.*, **33**: (3-4)155–170.